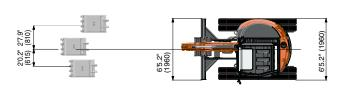
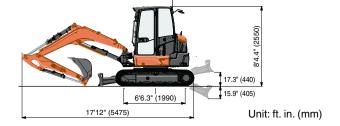
Specifications

Model	ICACIONS			1155 5	LIEE E Anglo Plado		
Type of ROPS / FOPS				U55-5 U55-5 Angle Blade			
, , , , , , , , , , , , , , , , , , ,				,			
Type of tracks				,			
	Model			V2607-CR-E5-BH1 / V2607-CR-E5-BH2			
Engine	Output (SAE J1995 gross) HP (kW) @ rpm			47.6 (35.5) @ 2200			
	Output (SAE J1349 net) HP (kW) @ rpm			46.4 (34.6) / 45.5 (33.9) @ 2200			
	Displacement cu. in. (cc)			159.6 (2615)			
	Overall length ft. in. (mm)			17'12" (5475)			
Dimensions	Overall height ft. in. (mm)			8'4" (2550)			
	Overall width ft. in. (mm)			6'5" (1960)			
	Min. ground clearance in. (mm)			12.2" (310)			
Hydraulic	Pump capacity	Γ	GPM (ℓ/min)	` ' ' ' ' ' ' ' ' ' ' ' ' ' ' ' ' ' ' '			
system	Auxiliary hydraulic flow	AUX1 / AUX2	GPM (ℓ/min)	19.8 (75) / 9.8 (37)			
	Max. breakout force	Bucket / Arm	lbs. (kgf)	10172 (4614)			
	Travel speed	Low / High	mph (km/h)	1.8 (2.8) / 3.1 (4.9)			
	Max. traction force	Low speed	lbs. (kgf)	14480 (6567)			
	Tumbler distance	Tumbler distance ft. in. (mm)			6'6" (1990)		
Drive system	Crawler length ft. in. (mm)			8'2" (2500)			
	Shoe width	Rubber / Steel	in. (mm)	15.7" (400)			
	Ground contact pressure	Rubber Canopy / Cab	psi (kgf/cm²)	4.6 (0.32) / 4.6 (0.33)	4.7 (0.33) / 4.8 (0.34)		
		Steel Canopy / Cab	psi (kgf/cm²)	4.7 (0.33) / 4.7 (0.33)	4.8 (0.34) / 4.9 (0.34)		
Swing system	Unit swing speed		rpm	9.2			
Owing System	Boom swing angle	Left / Right	degree	70 / 55			
	Dimensions	Width	ft. in. (mm)	6'5.2" (1960)			
Blade	Difficitions	Height	ft. in. (mm)	16.1" (410)	16.7" (425)		
	Max. lift above ground in. (mm)		17.3" (440)	20.1" (510)			
	Max. drop below ground in. (mm)			15.9" (405)	18.3" (465)		
	Angle	Left / Right	degree	_	25 / 25		
Hydraulic oil (Reservoir / System) gal (ℓ)			11.1 (41.9) / 20.3 (77.0)				
Fuel reservoir gal (gal (ℓ)	17.4 (66.0)			
Operating weight		Rubber Canopy / Cab	lbs. (kgf)	12247 (5555) / 12456 (5650)	12721 (5770) / 12930 (5865)		
(Including opera	tor's weight @ 165 lbs.)	Steel Canopy / Cab	lbs. (kgf)	12533 (5685) / 12743 (5780)	13007 (5900) / 13217 (5995)		

Dimensions





Kubota Tractor Corporation reserves the right to change the stated specifications without notice. This brochure is for descriptive purposes only and reasonable efforts were used to set forth the contained information; some items shown may be optional and some products shown may not be available at all dealerships. Kubota disclaims all representations and warranties, express or implied, or any liability from the use of this brochure. For complete warranty, safety and product information, consult your local Kubota dealer and the operator's manual. Power (HP/KW) and other specifications are based on various standards or recommended practices. For your safety, Kubota strongly recommends the use of a Rollover Protective Structure (ROPS) and seat betti in almost all applications. This brochure is intended for the United States and US territories only. For information regarding Kubota products or services outside these areas, see Kubota Corporation's global web site. Kubota does not provide parts, warranty or service for any Product which is re-sold or retailed in any country other than the country for which the Product(s) were designed or manufactured.



KUBOTA TRACTOR CORPORATION

1000 Kubota Drive, Grapevine, TX 76051 Tel 888-4 KUBOTA

Visit our web site at: www.kubotausa.com







For Earth, For Life

KUBOTA TIGHT TAIL SWING COMPACT EXCAVATOR U55-5

The next generation of tight tail swing compact excavators with advanced performance, comfort, and technology.



OPERATOR COMFORT / EASE OF USE

A bigger cab with enhanced insulation, improved visibility, and a wealth of new comfort features.

Spacious & Comfortable Cab

With new interior designs, the cabs offer improved comfort for operators of any size. The designs feature a slimmer, more ergonomically positioned right meter panel, a double adjustable seat and greater head and foot space. The result is more room and greater comfort for the operator, and that means improved productivity on the job.

Expanded Glass Area

A slimmer frame design means 20% more glass in the front window, skylight, and left and right windows. Operators can monitor the left and right edges of the dozer as well as the bucket through the skylight—it also enhances the feeling of spaciousness in the cab.



Double Adjustable Seat

As part of the new design, the cab is now equipped with a seat with a slide that can be double-adjusted to improve

comfort. The joystick consoles on the left and right sides of the seat also can be adjusted independently of the seat to match individual operator requirements. An optional air suspension seat is also available for additional comfort.



Redesigned for greater comfort and improved operability, the key pad features a compact profile and places all of the main switches on the right side for easier access.

A Back-lighted Key Pad B Enhanced Legroom

The new cab design and interior layout not only optimize operability, but also provide much more foot space for greater operator comfort.



Air Conditioner

The air conditioner duct now directs air to the back of the operator's neck to enhance the effect and efficiency of the air conditioning.



World-class noise reduction technology helps protect the operator's ears as well as provides a more stress-free working environment for the operator. Rear engine noise is reduced by a metal partition between the engine and the cab. The floor plate is also thicker to reduce noise from beneath the cab.





ic Activation of 3rd Line

No more climbing down from the cab and reaching under the bonnet to manually open and close the 3rd line hydraulic return. The U55-5 features an electronically controlled 3rd line hydraulic return that is automatically activated when the operator selects one way flow mode on the digital panel in the cab.



The new Kubota's direct-injection engine is equipped with CRS and with service intervals for both the regeneration filter and ash cleaner.



Working Range

Kubota's new 5-ton compact excavators deliver impressive performance and efficiency for their size, with exceptional bucket digging force, outstanding arm reach, and a well-matched arm and bucket. Even tough digging jobs will get done faster and more efficiently.

Two auxiliary circuits (AUX1 and AUX2) are available on the U55-5. The maximum oil flow settings of both circuits are conveniently adjustable from the digital panel. No additional tools or complex manual adjusting procedures are necessary.

Load Sensing Hydraulic System

Kubota's load sensing hydraulic system ensures smoother operation, regardless of load size. It allows hydraulic oil to flow according to the specific range of the operator's lever motion. The result is greater fuel economy and smoother travelling.

25° Pivot

Hydraulic Angle Blade

Save time and work more efficiently. With a simple movement of the dozer lever, the hydraulic Angle Blade can be angled to the right or left to push soil to the

side as the machine moves forward, eliminating the need for repetitive repositioning at right angles when

backfilling trenches.


You don't need to adjust the dozer height to make a clean ground surface. After backfilling, just travel backward along the covered ditch with the dozer in the float position. Ground finishing work is now fast and easy!



The auto-shift system enables automatic travel shift from high to low depending on traction effort and terrain. This gives smoother operations when dozing and turning.

Auto Idling System

When the control levers are in neutral for more than 4 seconds, engine RPM automatically idles. Move any control lever, and engine RPM immediately returns. This innovative feature not only lowers noise and exhaust emissions, but also reduces operating cost and fuel consumption. It can be turned on and off.



a new and improved DPF which reduces maintenance by increasing the

DPF regeneration (PM combustion stroke) is performed automatically, before soot reaches a critical level. so the operator never needs to stop work to clean the DPF.



TECHNOLOGY

Advanced technology and optional items help keep the operator and bystanders informed about the machine.

Keyless Start (option)

Optional keyless start is available for Kubota compact excavators. The engine can be started by entering a 4 digit passcode using the excavator key pad and up to 10 user passwords can be set. With this new function, customers do not have to worry about lost keys anymore.





LED Work Lights with Turn-off Delay

The LED work lights can be programed to turn off 30 seconds to 2 minutes after the engine has stopped. This allows the operator to exit the machine and walk away safely under full illumination.





Rear-view Camera (option)

Factory designed rear-view camera provides a fish-eye view to the rear of the compact excavator by displaying the view on the 7" LCD screen in the cab.




Travel Alarm (option)

בוכלנוא

An optional travel alarm alerts nearby workers that the compact excavator is on the move.







☐ 1234.5 h

SERVICE

A fully opening bonnet and optimum arrangement of internal parts realize quick and efficient service and shorter downtime.



One-sided Engine Maintenance

Kubota has made routine maintenance extremely simple by consolidating primary engine components onto one side for easier access. Engine and other vital components can be inspected quickly and easily.

Side-hood Features

The radiator, oil cooler and A/C condensor are conveniently positioned inside the side-hood bonnet. The new layout and A/C condensor tilt open structure provides an easier and more efficient way to clean and maintain the cooling system. With this, you can keep your machine performing in the best condition and protect the excavator from overheating.









The tool storage box is conveniently located under the cab door for quick access. The box also features a grease gun holder to keep the grease gun within easy reach during maintenance.





- D ENGINE OIL GAUGE
- **E** ALTERNATOR
- F STARTER MOTOR

B DPF MUFFLER **6** FUEL FILTER

piece hoses.

DIGITAL PANEL

Intuitive operation and large LCD screen help to enhance performance.

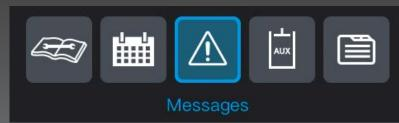


Standard Monitor Display

NEW FULL-COLOR LCD SCREEN WITH JOG DIAL

A full-color, high-resolution 7" LCD screen provides with a single glance all the information the operator needs to operate the compact excavator. An intuitive interface ensures quick understanding and easy access to the compact excavator's various functions, including AUX flow adjustment. Important maintenance items are also displayed, as are detailed alerts for improper machine functions and abnormalities. The new jog dial is both intuitive and easy to use. Even first-time operators will be able to quickly access all important information. Optional keyless start system is available for the operator's convenience.

Menu icons



Alert Indicator **Hydraulic Temperature AUX Mode**

Messages

Overheat forced idling Water temp, sensor er

Hyd. temp. sensor err. Charging sys. err.

Menu Kev

. Return Kev

E. Beacon Light (Opt.)

C. Jog Dial . Working Light

F. Auto Idle

Fuel sensor em

Water Temperature Fuel Level



Periodic Check



AUX Setting



Various Setting

Log record

. Rear-view Camera (Ont.) . Washer Fluid J. Travel Alarm Off (Opt.)



U55-5 OPTIONS

Standard Equipment

Safety system

- Engine start safety system
- Travel motor with disc brake
- Swivel motor with disc brake
- All hydraulic control

Working equipment

- Auxiliary hydraulic circuit 1
- 2 LED working lights on cab and 1LED light on
- Thumb bracket and relief valve

Operator's space

- ROPS/FOPS canopy
- Double adjustable seat
- Retractable seat belt
- Hvdraulic pilot control levers with wrist rests
- Travel levers with foot pedals
- Two pattern selection system
- 7" Full Color LCD screen
- 12V power source
- Cup holder
- Horn

- 3-pump load sensing system
- Pressure accumulator
- Hvdraulic pressure checking ports

Engine/Fuel system

Water separator with drain cock

Double element air filter

Undercarriage

Dozer blade with float

• 400 mm rubber track

• 1 × upper track roller

Auto idling system

- Straight travel circuit
- Automatic activation of third line hydraulic return

5 double-flange track rollers on each side

2-speed travel switch on dozer lever

2-speed travel with auto-shift

Hydraulic system

- Adjustable maximum oil flow on auxiliary hvdraulic circuits 1
- Auxiliary switch (AUX1) on right control lever

Others

Tool box

Grease gun holder

Optional Equipment

- Cab with A/C
- Canopy lights (LED)
- Rear working lightsBeacon lights
- 1'3.7" (400 mm) steel track for Angle blade model
- Additional auxiliary hydraulic circuit 2
- (adjustable max. oil flow control) Angle blade with float function and BOE
- Travel alarm
- Keyless start
- ◆ Air suspension seat◆ Front guard
- Rear-view camera
 Rear-view mirror

Stay connected with Kubota NOW

KubotaNOW telematics gives you the right information, when and where you need it. To access KubotaNOW telematics information, download the myKubota app and stay connected to your Kubota machine. Get information like hours, fuel level, location. temperatures, error codes, and more.

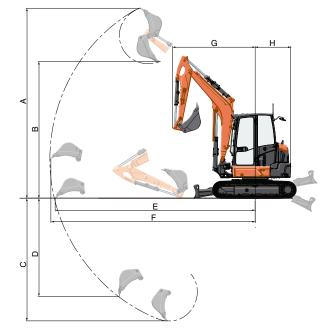






Working Range

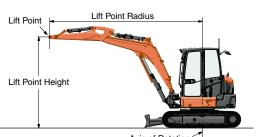
Мс	odel	U55-5			
Α	Max. digging height	ft. in. (mm)	18'6" (5635)		
В	Max. dumping height		ft. in. (mm)	13'1" (4000)	
С	Max. digging depth		ft. in. (mm)	11'11" (3630)	
D	Max. vertical digging de	epth	ft. in. (mm)	4'11.6" (1515)	
Е	Max. digging radius, at	ground level	ft. in. (mm)	19'7" (5965)	
F	Max. digging radius		ft. in. (mm)	20'0" (6105)	
G	Min. turning radius	W/o swing	ft. in. (mm)	8'0.8" (2460)	
G		With swing	ft. in. (mm)	6'8" (2020)	
Н	Min. tail turning radius		ft. in. (mm)	3'6" (1065)	



Lifting Capacity

	LIF POI HEI(INT	LIFTING CAPACITY OVER-FRONT BLADE DOWN unit=1000 lbs			LIFTING CAPACITY OVER-SIDE unit=1000 lbs		
		-	LIFT POINT RADIUS (ft)			LIFT POINT RADIUS (ft)		
		ι)	12	16	MAX	12	16	MAX
		10	2.52	-	-	2.13	-	-
		8	2.81	2.45	2.22	2.07	1.32	1.23
		4	3.57	2.63	2.34	1.92	1.27	1.13
	GL	0	3.98	2.68	2.50	1.82	1.23	1.16

Machine with canony standard blade and rubber track without bucket



Axis of Rotation